G-SERIES WHEEL LOADERS 1021G I 1121G





COMFORT ZONE

WWW.casece.com **EXPERTS FOR THE REAL WORLD SINCE 1842**



EXPERTS FOR THE REAL WORLD SINCE 1842

- **1842 CASE** is founded.
- **1869** The first CASE portable steam engine road construction is born!
- **1958** The first CASE 4-WD wheel loader, the W9, is introduced.
- **1969 CASE** begins skid steer loader production.
- **1998** Ride control on loader backhoes and skid steer loaders: another CASE first. From 1998 CASE Wheel Loaders run FPT engines, leaders in industrial engine technology.
- 2001 The exclusive mid-mounted Cooling Cube in CASE wheel loaders means clean engine, reliability and massive bucket payloads.

HERITAGE A TRADITION OF INDUSTRY FIRSTS



- **2011** CASE is the first in the industry to launch a 5-speed lock up transmission
- **2012 CASE** completes its Tier 4i (EU Stage IIIB) wheel loader range: a further step forward in emissions reduction and once again the first in the industry.*
- **2015** CASE wheel loaders achieve Tier 4 Final (EU Stage IV) emissions standards * while further increasing fuel efficiency without a DPF
- 2017 New G series wheel loaders are launched





With no EGR

HIGH EFFICIENCY With no EGR or particulate filter

The engine was developed and manufactured by our award winning sister company FPT Industrial, which produces over 500,000 engines per year and powers world record winners.

The in-house design leverages advanced technologies developed for commercial vehicles and agriculture, and introduces specific tailored solutions for off-road applications.

The Cursor 9, with 6 in-line cylinders and an 8.7 litre displacement, is designed to deliver both fuel efficiency and reliability with plenty of power available.

- The air intake flow is increased by a turbocharger with air-to-air cooling.
- The multiple injection delivers best-in-class high torque performance at low rpms.
- No EGR valve is used: 100% fresh air is used for combustion, there is no DPF, and no extra cooling system is needed.

Our engine technology is so reliable that it is trusted by the French Sea Rescue service for their boats: what better guarantee could you wish for?

ENGINE KEEP IT SIMPLE






LOW EMISSIONS

Without particulate filter

With HI-eSCR after-treatment, FPT technology meets EU Stage IV (Tier 4 final) emissions standards, a big step towards cleaner air. With this system, fewer components are involved, engine oil quality is not compromised and there is no need for a particulate filter (DPF) or additional cooling. This allows for a very compact engine compartment, resulting in excellent rear visibility. In addition, the maximum temperature reached by HIeSCR is 500°C, 200°C below the maximum temperature of a particulate filter.



and Nox emissions that a 1996 wheel loader would produce in one day.





HIGH RELIABILITY

CASE heavy-duty axles

The heavy-duty axles are tougher, bigger and easier to service thanks to the 3-piece housing design. Wet multiple disc brakes, made of resistant sintered bronze, are located in each wheel hub. Our heavy-duty axles are engineered to support L5 or solid tyres for very abrasive environments.

Metal face seals positioned between axle and hub are resistant to water and fine debris at low temperatures.

The CASE heavy-duty axles deliver added value resulting from:

- 20-30% lower tyre wear because of no slippage between the wheels;
- reduced fuel consumption because there is no friction in the differential;
- reduced downtime for maintenance because of fewer moving components with open differentials.





AXLES AND DIFFERENTIALS WHEN EFFICIENCY MEETS PRODUCTIVITY





COST SAVINGS

100% auto lock differential

With open differentials, no friction is applied to reduce wheel slip. As a result, there is less tyre wear and lower energy losses. With the 100% Auto-lock, 100% of the available torque is transmitted to the wheels to provide maximum tractive effort.



Loading on soft ground

With limited slip differential:



- 70% tractive effort transmitted to the wheels
- automatic engagement

With 100% diff lock (optional):



- 100% tractive effort transmitted to the wheels
- automatic or manual engagement

With limited slip differential:

Automatic slip limited engagement

- Internal losses and wind up - Increased tyre wear
- Taking a curve on solid ground With 100% diff lock (optional):

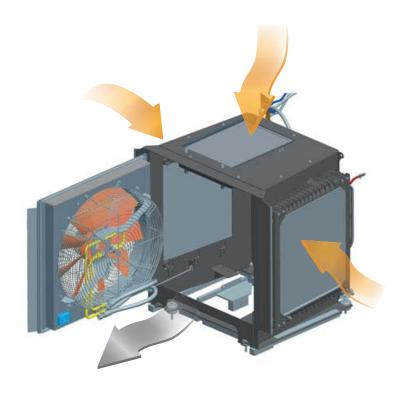
No engagement (open diff) - No energy loss - Less tyre wear



HIGH RELIABILITY CASE cooling cube

The unique design of the CASE cooling cube, with five radiators mounted to form a cube instead of overlapping, ensures a constant flow of fresh and clean air from the sides and from the top to maintain constant fluid temperatures.

The cube structure provides easy access to radiators for a more effective cleaning and improved serviceability: additional cleaning can also be easily done manually, with separate access to each radiator.





CASE COOLING CUBE DETAILS

- 1. Variable speed reversible fan
- 2. Hydraulic oil cooler
- 3. Transmission oil cooler
- 4. Turbo air intercooler
- 5. A/C condensator
- 6. Diesel radiator
- 7. Engine radiator



CASE COOLING CUBE ENGINE BREATHES DUST-FREE AIR



LESS MAINTENANCE

CASE cooling cube

- In dusty environments like sand pits or quarries the cleaning of the radiators can be very time consuming: this is not the case with the cooling cube.
- The constant temperature of the fluid maximises its cooling performance and protects the axles, resulting in greater reliability. This is further enhanced by the easy maintenance and longer service intervals.





HIGH RELIABILITY

Air filter dust ejector

All 1021G and 1121G wheel loaders are fitted with an air filter dust ejector: the low pressure in the exhaust is used as a vacuum cleaner to remove the dust stuck in the air intake filter. This system is designed to improve your machine performance in terms of reliability, especially in dusty environments.







NEW CAB THE ULTIMATE COMFORT



HIGH VISIBILITY

Front visibility

• The one-piece design windshield provides an unobstructed panoramic view.

Rear Visibility

• Multiple rear view convex mirrors, a rear view display, the slim engine hood and rear grid defroster ensure optimum rear visibility.

Night Visibility

• LED lighting is so effective that you won't see any difference between night and day work



OPERATOR PROTECTION

Noise and vibration

• The new active suspension premium seat features Electronic Auto-Weight adjustment, a Dynamic Dampening system and a low frequency shock absorption system. Combined with the suspended cab mount and the positioning of the engine at the rear, this reduces the noise and vibrations the operator is subjected to.

• Noise in the cab is not only low (69 dB): it also sounds great

Cab air

• Primary and recirculation filtration efficiency now reaches 99% of particles with improved dust capacity and longer replacement intervals. When working in particularly tough conditions, additional HEPA and Active Carbon filters can be fitted.

Cab access

• Access is easier and safer thanks to the optimised handrails and the pull-type handle



OPERATING COMFORT

Seat and controls

• The seat mounted armrest gives more accurate control and comfort. It features 3rd/4th function proportional control integrated in the joystick.

• New Joystick Steering: the operator handles two equally sized joysticks, just like on an excavator, which reduces fatigue. It features speed proportional sensitivity and slow/medium/fast settings.

• The suspended seat includes seat heaters which warm it up in the cold winter mornings.

User interface

• The premium control interface with 8" color display offers intuitive navigation through the machine's information and settings.

• The hands free calling kit features an integrated microphone connected to the radio via bluetooth.

Life on board

The CASE electrically powered cool box keeps your lunch fresh all day long.

· Multiple storage areas enable you to store documents, beverages and personal objects conveniently

MAINTENANCE HAS NEVER BEEN SO EASY AND FAST



SAFE AND EASY MAINTENANCE Ground level serviceability

One-piece electric hood

The positioning of the engine at the rear and the easy-to-open electric hood provide fast access to the service points. Jumper cables are available as standard for jump starting the engine if the battery is low.

Easy daily checks

You can do a fast visual check of the fluids from ground level.

Greater safety

All the main service points and filters are easily accessible at ground level, so you can carry out your daily maintenance safely and efficiently.




Fuel filter and engine oil service points are easily accessible from both sides while the others filters are behind the right stairs.



The air filter is easy to remove and the dust is aspirated and ejected in the exhaust



Remote jump start



OPTIMISED FRONT LOADER DESIGN AND PRODUCTIVITY





MORE PRODUCTIVITY

Linkage and bucket design

- The combined action of the higher engine power, the linkage design and the short bottom bucket provides in a massive 244 kN breakout force in the pile
- The new loader design with high roll back increases the bucket capacity by about 10%. It also significantly improves material retention in carry phases.
- The superior dump angle allows for easy bucket shaking even with sticky material.

The bucket fills faster with the greater thrust and breakout force. The greater bucket capacity and better material retention mean a more effective use of your resources!

MAIN REASONS TO CHOOSE THE G-SERIES



OPERATOR PROTECTION

- Viscous cab suspension
- Pressurized cab with high efficiency filtration
- Low noise (69 dB) and vibration



BEST-IN-CLASS VISIBILITY

 One-piece design windshield, highefficiency lighting, convex rear mirrors and rear view camera provide optimum visibility 24 hours a day



FAST CYCLES

- Best-in-class breakout force
- Simultaneous lift and tilt at constant lift speed
- Faster bucket lifting allows for faster truck loading



SAFE AND EASY MAINTENANCE

Grouped drains rationalise maintenance operations.

SUPERIOR COMFORT

- Seat mounted console
- Premium control interface with 8" display

1210

- Hands-free calling kit

21 22

- Multiple storage areas
- Active suspension premium seat



HIGH EFFICIENCY

- With Hi-eSCR you have plenty of power with excellent fuel efficiency

HIGH RELIABILITY

- Heavy-duty axles
- 100% differential lock
- Unique cooling package
- Best-in-class cooling system
- with cubic layout
- Optimized engine air filtration

TELEMATICS ANTICIPATION AND CONTROL



Site Watch

THE SCIENCE BIT

The Case SiteWatch telematics system uses a high-tech control unit mounted on each machine to collate information from that machine and from GPS satellites. This data is then sent wirelessly through the mobile communication networks to the Case Telematics Web Portal.

SiteWatch: centralised fleet control benefits at your fingertips

Measure your true asset availability and optimise it

- Eliminate the "phantom fleet": SiteWatch allows to identify spare units or under loaded machines on each site.
- Become able to reallocate units where they are more needed.
- Forward Maintenance Planning is easier since the actualised working hours are always available.
- Extend the benefits of SiteWatch to the rest of your fleet: SiteWatch can be installed on the units of other brands as well.

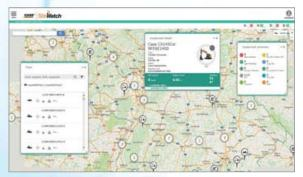
Shallenge your Total Cost of Ownership!

- Being able to compare the fuel usage of different machine types will allow you choose the right equipment.
- Save on transport costs with planned and grouped maintenance tasks.
- Peace of mind, optimised uptime and lower repair costs: with preventive maintenance you can for example be alerted if the engine needs to be serviced and avoid a disruptive breakdown.
- Be able to compare your asset Return On Investment on different sites.
- Your equipment is used only during working hours. You can set up alerts so that you know if it is in use during the weekend or at night.
- Integrate with the programmed maintenance package, so that you can be sure every machine is at the right place at the right time.

እ More Safety, Lower Insurance Premium

- Keep thieves away: dissuade them from attacking your asset because it is geo-localised. SiteWatch is hidden so that thieves can't find it quickly.
- Your fleet is used only where you decide. You can define a virtual fence and receive an email when a machine exits that perimeter.







SPECIFICATIONS

ENGINE

1021G 1121G

FPT engine	Cursor	9		
Cylinders				
Displacement (I)	8.7			
Air intake	_ Turbocharger wi	th air-to-air		
	cooling. No EGR			
	Only fresh air is			
	combustion and	no extra cooling		
	system is neede	d.		
Injection				
After Treatment System				
Emission level	_ Compliant with I	EU Stage IV		
	and US Tier IV Fi	inal.		
Max. power (kW/hp)	239 / 320	259 / 347		
(@ rpm)	1800	1800		
(SAE J1995 / ISO 14396)				
Max. torque (Nm)	1479	1604		
(@ rpm)	_ 1100	1100		
(SAE J1349)				

TRANSMISSION

4-Speed Powershift

4x4 transmission with auto-shift system and Intelligent Clutch Cut Off (ICCO).

Forward 1 (km/h)	7	7
Forward 2 (km/h)	13	12
Forward 3 (km/h)	19	18
Forward 4 (km/h)	38	38
Reverse 1 (km/h)	7	7
Reverse 2 (km/h)	13	13
Reverse 3 (km/h)	27	26

AXLES AND DIFFERENTIAL

Rear axle total oscillation	. 24°
Heavy duty ZF axles	100% lock
	of the front differential.
Standard ZF axles	Open center differentials.

26.5R25

TYRES

Tyres_

BRAKES

Service brake	
5	wet 4-wheel disc brakes.
Brake disc area (m²/hub)	_ 0.74
Parking brake	With the negative brake all
	four wheels are automatically
	stopped when the engine is
	stopped.
Disc brake area (cm ²)	82

HYDRAULICS

1021G 1121G

Valves	Rexroth Clos	ed-center,
		g hydraulic system.
	Main valve w	vith 3 sections.
Steering	The steering	orbitrol
		is actuated with
	priority valve).
Automatic functions	Bucket Retur	rn-to-dig,
	Boom Return	n-to-travel, Boom
	Auto-lift.	
Control type	Pilot control	with single joystick
	or two levers	S.
Type of pump	Tandem Vari	able displacement
	pump.	
(I/min)	352	380
(@ rpm)	2000	2000

AUXILIARY HYDRAULIC CIRCUIT

Max flow (I/min)	260	260
Max pressure (bar)	224	224

SERVICE CAPACITIES

Fuel tank (I) AdBlue tank (permanently	459	459
heated by engine coolant) (I)	65	65
Cooling system (I)	57	57
Engine oil (I)	26	26
Hydraulic oil tank (I)	134	134
Total hydraulic system oil (I)	250	250
Front and Rear Axles (I)	68	68
Transmission oil (I)	45	45

CAB PROTECTION

Protection against falling objects (FOPS) ____ Protection against roll over (ROPS) _____

NOISE AND VIRBATION

In the cab - LpA (dB)	69	69
(ISO 6396: 2008)		
Outside - LwA (dB)	105	104
(2000/14/EC)		
Vibrations	Operator 's sea	at meet

Operator 's seat meets the criteria of ISO 7096:2000. The vibrations transmitted do not exceed 0.5 m/s²

ISO EN3449

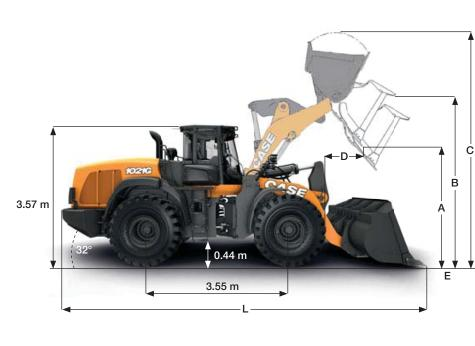
ISO EN13510

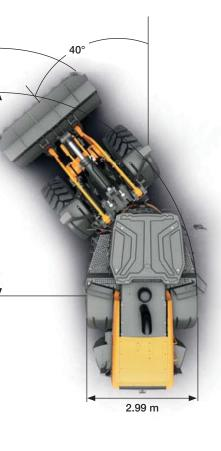
ELECTRICAL SYSTEM

24V. Batteries 2 x 12V. Alternator (A) _____

120

1021G GENERAL DIMENSIONS





R

V

6.37 m

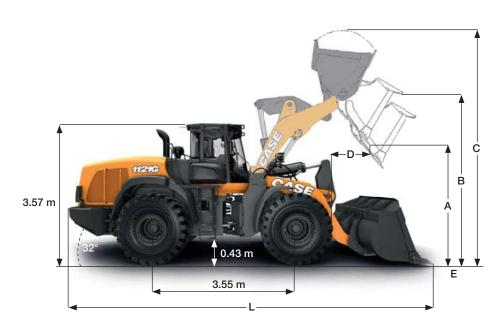
LOADER SPEED

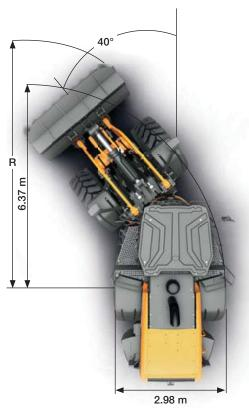
Raising time (loaded)	6.2 sec
Dump time (loaded)	1.3 sec
Lowering time (empty, power down)	2.8 sec
Lowering time (empty, float down)	2.6 sec

		Z-BAR bucket			XR buckets		
1021G		4.4 m ³ Pin-on / flat bottom		4.2 m ³ Pin-on / round bottom		4.2 m ³ Pin-on / round bottom	
		edge	teeth + segments	edge	teeth + segments	edge	teeth + segments
Bucket volume (ISO 7546)	m³	4.4	4.4	4.2	4.2	4.2	4.2
Bucket volume at 110% filling rate	m ³	4.8	4.8	4.6	4.6	4.6	4.6
Bucket Payload	ton	9505	9445	9580	9520	7720	7660
Maximum material density (100% filling rate)	ton/m ³	2.16	2.15	2.28	2.27	1.84	1.82
Bucket outside width	m	3.02	3.05	3.17	3.20	3.17	3.20
Bucket weight	kg	2320	2410	2140	2230	2140	2230
Tipping load - straight	kg	21890	21770	22040	21910	17920	17800
Tipping load - Articulated at 40°	kg	19010	18890	19160	19040	15440	15320
Breakout force	kg	19070	19430	20000	20400	20100	20630
Lift capacity from ground	kg	23170	23090	23500	23420	18890	18790
A Dump height at 45° at full height	m	2.94	2.84	3.06	2.96	3.64	3.55
B Hinge pin height	m	4.25	4.25	4.25	4.25	4.83	4.83
C Overall height	m	5.96	5.96	5.85	5.85	6.43	6.43
D Bucket reach at full height	m	1.22	1.29	1.29	1.36	1.30	1.37
E Dig depth	cm	12	15	12	15	13	15
L Overall length with bucket on the ground	m	9.03	9.17	8.97	9.11	9.49	9.63
Overall length without bucket	m	7.55	7.55	7.55	7.55	8.00	8.00
R Turning radius to front corner of the bucket	m	7.04	7.09	7.09	7.14	7.34	7.40
Bucket rollback in carry position	0	49°	49°	49°	49°	48°	48°
Dump angle at full height	0	48°	48°	53°	53°	50°	50°
Machine operating weight with XHA2 (L3) Tyres	kg	25760	25860	25590	25680	26650	26740
Machine operating weight with VSDL (L5) Tyres	kg	26960	27060	26790	26880	27850	27940

SPECIFICATIONS

1121G GENERAL DIMENSIONS





LOADER SPEED

6.5 sec
1.4 sec
2.8 sec
2.6 sec

	Z-BAR bucket			XR bucket			
5.0 m ³ 1121G Pin-on / flat I					4.8 m ³ Pin-on / round bottom		
		edge	teeth + segments	edge	teeth + segments	edge	teeth + segments
Bucket volume (ISO 7546)	m³	5.0	5.0	4.8	4.8	4.8	4.8
Bucket volume at 110% filling rate	m³	5.5	5.5	5.3	5.3	5.3	5.3
Bucket Payload	ton	10210	10150	10285	10220	8690	8630
Maximum material density (100% filling rate)	ton/m ³	2.04	2.03	2.15	2.14	1.82	1.81
Bucket outside width	m	3.18	3.20	3.17	3.20	3.17	3.20
Bucket weight	kg	2450	2540	2250	2340	2250	2340
Tipping load - straight	kg	23580	23460	23710	23590	20200	20080
Tipping load - Articulated at 40°	kg	20420	20300	20570	20440	17380	17260
Breakout force	kg	22330	22750	22210	22630	22420	22870
Lift capacity from ground	kg	25600	25500	25740	25640	21620	21510
A Dump height at 45° at full height	m	3.12	3.01	3.19	3.09	3.61	3.51
B Hinge pin height	m	4.45	4.45	4.45	4.45	4.87	4.87
C Overall height	m	6.23	6.23	6.15	6.15	6.56	6.56
D Bucket reach at full height	m	1.17	1.24	1.29	1.37	1.34	1.41
E Dig depth	cm	11	14	11	14	11	14
L Overall length with bucket on the ground	m	9.19	9.32	9.20	9.33	9.61	9.74
Overall length without bucket	m	7.70	7.70	7.70	7.70	8.11	8.11
R Turning radius to front corner of the bucket	m	7.17	7.22	7.17	7.22	7.38	7.44
Bucket rollback in carry position	0	49°	49°	49°	49°	48°	48°
Dump angle at full height	0	45°	45°	50°	50°	50°	50°
Machine operating weight with XHA2 (L3) Tyres	kg	28170	28260	27970	28060	28780	28870
Machine operating weight with VSDL (L5) Tyres	kg	29370	29460	29170	29260	29980	30070

WWW.casece.com **EXPERTS FOR THE REAL WORLD SINCE 1842**





CNH INDUSTRIAL DEUTSCHLAND GMBH Case Baumaschinen Benzstr. 1-3 - D-74076 Heilbronn DEUTSCHLAND

CNH INDUSTRIAL MAQUINARIA SPAIN, S.A. Avda. José Gárate, 11 28823 Coslada (Madrid) ESPAÑA CNH INDUSTRIAL FRANCE, S.A. 16-18 Rue des Rochettes 91150 Morigny-Champigny FRANCE

CNH INDUSTRIAL ITALIA SPA Strada di Settimo, 323 10099 San Mauro Torinese (TO) ITALIA CNH INDUSTRIAL - UK First Floor, Barclay Court 2, Heavens Walk, Doncaster - DN4 5HZ UNITED KINGDOM

CASE CUSTOMER CENTRE PARIS

RN 330 - Penchard 77122 - Monthyon FRANCE CNH INDUSTRIAL - SOUTH AFRICA Waterfall Business Park Bekker Street, Howick Close 1685 Midrand - Johannesburg REPUBLIC OF SOUTH AFRICA

CNH INDUSTRIAL - MIDDLE EAST DAFZA - Dubai Airport Free Zone West Wing 4 B, Office 642 P.O. Box 54588, Dubai, UNITED ARAB EMIRATES

NOTE: Standard and optional fittings can vary according to the demands and specific regulations of each country. The illustrations may include optional rather than standard fittings - consult your Case dealer. Furthermore, CNH Industrial reserves the right to modify machine specifications without incurring any obligation relating to such changes.

Conforms to directive 2006/42/EC



The call is free from a land line. Check in advance with your Mobile Operator if you will be charged. Toll free number not available from all calling areas.

	 	_		 		_		_		_	 	 	 			 		_	_	_	_	_	_	_		_	 	 _			 			_		 	 _	_		 	
																																								- 1	
																																								- 1	
																																								- 1	
																																								- 1	
																																								- 1	
																																								- 5	
																																								- 1	
																																								- 5	
																																								- 5	
-	 	-	-	 	-	-	-	-	-	-	 -		 	-	-	-	-	-	-	-	-	-	-	-	-			 -	-	-		-	-	-	-		 -	-	-	 	