

TADANO CARGO CRANE

MODEL: TM-ZE303HRS

CRANE SPECIFICATIONS

CRANE CAPACITY 3,030 kg at 2.5 m (4-part lines)

BOOM Three-sectioned, fully hydraulic telescoping boom of pentagonal

box construction

Retracted length ----- 3.28 m Extended length ---- 7.71 m

Extending speed ----- 4.43 m / 12 s

Elevation ----- Elevated by a double-acting

hydraulic cylinder

Elevating speed ----- 1° to 78° / 7.5 s

Boom point ----- 2 sheaves

<u>WINCH</u> Hydraulic motor driven Spur gear speed reduction, provided with

mechanical brake

Single line pull ----- 7.45 kN{760 kgf}

Single line speed ----- 76 m/min (at 4th layer)

Wire rope

Diameter x length ----- 8 mm x 51 m

Breaking strength ----- 43.1 kN{4.39 tf}

Construction ----- 7 x 7 + 6 x WS(26)

Hook block ----- 2 sheaves

HOOK STOWING DEVICE Mechanically stowed beneath boom top portion

<u>SWING</u> Hydraulic motor driven Worm gear speed reduction

Continuous 360° full circle swing on ball bearing slew ring

Automatic swing lock

Swing speed ----- 2.5 min⁻¹ {rpm}

OUTRIGGERS Manually extended sliders and hydraulically extended jacks

Integral with crane frame Power up and down

Extension width ---- Min. 2,000 mm

Mid. 2,700 mm Full 3,400 mm

<u>HYDRAULICS</u> Hydraulic pump ----- Single gear pump

Hydraulic motors ----- Axial piston type for winch
Axial piston type for swing

Control valves ----- Multiple control valves with integral safety

Valve

Oil tank capacity ----- approx. 31 L

RADIO CONTROLLER Model: RCS-F

Control functions of boom telescoping, hoisting up and down, boom elevating, swing, acceleration, speed mode selection,

working height limiting, Hook-in, Hook-out, horn and

emergency stop

Frequency ----- 40 frequencies in 433 MHz band

Operating power supply

Transmitter ----- 6V DC, Dry battery R6P(SUM-3) x 4

Control unit ----- 24V DC, Vehicle battery

Transmitter mass ---- Approx. 576 g (includes batteries)

SAFETY DEVICES AML(Automatic Moment Limiter)

Load indication

Load moment ratio to rated load indication

Warning alarm
Over load limiter

WHL(Working Height Limiter)

Load meter Radius indicator

Emergency stop switch on radio controller

Terminal for emergency stop switch

Over-winding alarm Hoisting limiter Jack interlock

P.T.O indicator lamp Hook safety latch

Hydraulic safety valves, check valves and holding valves

Level gauge

CRANE MASS Approx. 1,175 kg (includes standardized mounting parts)

NOTE: Operating speeds of the crane are guaranteed under the condition that the pump delivery is 60 L/min.

RATED LIFTING CAPACITIES IN KILOGRAMS

Crane Strength Rated Capacities

Load Radius	3.28 m / 5.51 m Boom		Load Radius	7.71 m Boom
	Extension width of outriggers			Extension width of outriggers
	Full	Minimum		Full
2.3 m and below	3,030	1,430	2.7 m and below	2,330
2.5 m	3,030	1,200	3.2 m	2,030
3.0 m	2,580	930	3.5 m	1,830
3.5 m	2,180	730	4.0 m	1,630
4.0 m	1,880	580	4.5 m	1,480
4.5 m	1,680	480	5.0 m	1,330
5.0 m	1,480	430	5.5 m	1,230
5.3 m	1,380	380	6.0 m	1,130
			6.5 m	1,050
			7.0 m	980
			7.5 m	930

- NOTES: 1. The mass of hook block (30kg), slings and all similarly used load handling devices must be added to the mass of load.
 - 2. The above numerical values of total rated loads are based on crane strength only. The total rated loads based on stability may lower than those in the above table depending on the loading conditions and the types of the chassis.

Empty Chassis Rated Capacities

Table A

	3.28 m / 5.51 m Boom		Load Radius	7.71 m Boom
Load Radius	Extension width of outriggers			Extension width of outriggers
	Full	Minimum		Full
2.3 m and below	3,030	1,330	2.7 m and below	2,330
2.7 m	2,380	1,080	3.2 m	1,650
3.0 m	1,880	880	3.5 m	1,380
3.5 m	1,380	680	4.0 m	1,080
4.0 m	1,130	530	4.5 m	880
4.5 m	930	430	5.0 m	730
5.0 m	780	380	5.5 m	630
5.3 m	730	330	6.0 m	580
			6.5 m	530
			7.0 m	480
			7.5 m	430

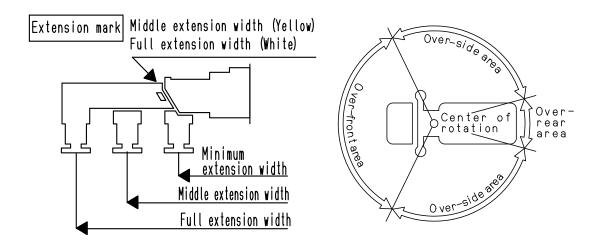
Table C

	3.28 m / 5.51 m Boom		Load Radius	7.71 m Boom
Load Radius	Extension width of outriggers			Extension width
				of outriggers
	Full	Minimum		Full
2.3 m and below	3,030	1,430	2.7 m and below	2,330
2.5 m	3,030	1,200	3.2 m	1,880
3.0 m	2,180	930	3.5 m	1,580
3.5 m	1,580	730	4.0 m	1,250
4.0 m	1,250	580	4.5 m	1,030
4.5 m	1,050	480	5.0 m	880
5.0 m	900	430	5.5 m	730
5.3 m	830	380	6.0 m	660
			6.5 m	580
			7.0 m	540
			7.5 m	500

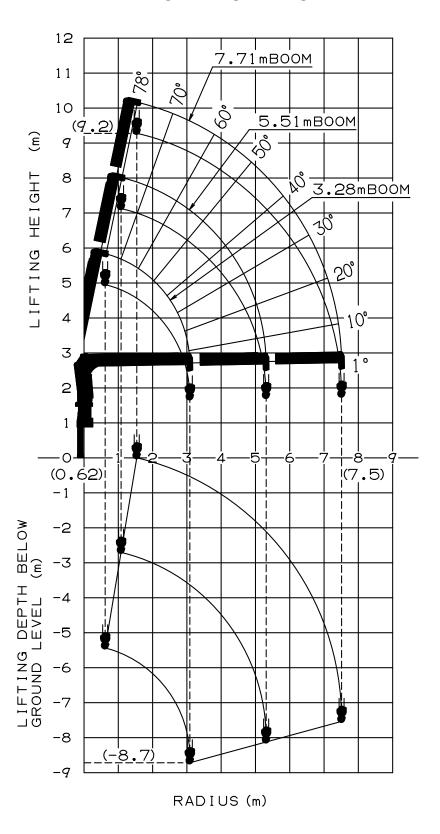
Table D

	3.28 m / 5.51 m Boom		Load Radius	7.71 m Boom
Load Radius	Extension width of outriggers			Extension width of outriggers
	Full	Minimum		Full
2.3 m and below	3,030	1,430	2.7 m and below	2,330
2.5 m	3,030	1,200	3.2 m	2,030
3.0 m	2,580	930	3.5 m	1,830
3.5 m	2,180	730	4.0 m	1,630
4.0 m	1,880	580	4.5 m	1,480
4.5 m	1,680	480	5.0 m	1,330
5.0 m	1,480	430	5.5 m	1,230
5.3 m	1,380	380	6.0 m	1,130
			6.5 m	1,050
			7.0 m	980
			7.5 m	930

- NOTES: 1. Empty Chassis Rated Capacities in these tables depend on condition that crane is set level on firm level ground.
 - 2. The mass of hook block (30 kg), slings and all similarly used load handling devices must be added to the mass of load.
 - 3. For boom lengths not shown, use the rated lifting capacity of next longer boom.
 - 4. When outriggers are extended to middle extension width, use the rated lifting capacities for outriggers are extended to minimum extension width.
 - 5. For boom lengths longer than 5.51m, extend outriggers to full extension width.
 - Empty Chassis Rated Capacities table A, C and D depend on the types of chassis.
 - 7. Empty Chassis Rated Capacities are shown for over-side areas and over-rear area. These capacities for over-front area may lowered depending on the types of chassis.

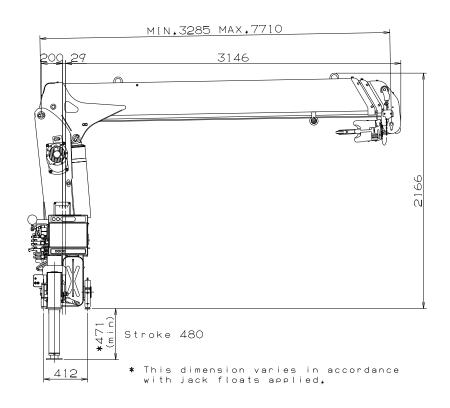


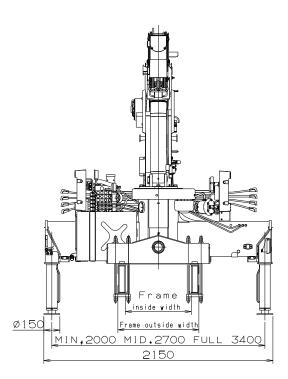
WORKING RANGE



NOTE: The above lifting heights and boom angles are based on a straight (unladen) boom, and allowance should be made for boom deflection obtained under laden conditions.

DIMENSIONS





GENERAL DATA FOR SUITABLE TRUCKS