

Mobile track-mounted scalping screen RSS514

## **Application areas**

#### Designed for a variety of applications and highest throughput

The scalping screen RSS514 can be used to separate demolition debris, asphalt, concrete, bricks, coal, metal, top soil, compost and virgin stone.

Applications of the scalping screen:

- as individual machine to produce 3 final fractions
- as pre-screen before the crusher for the production of 2 additional defined fractions, the separation of fines serves as wear protection and increases the crusher performance
- as final screening unit after the crusher to separate the crusher product in 3 final fractions

The machine is available either with a belt feeder or optionally with a steel apron feeder.

#### **Features & benefits**

- Short set-up time
- Easy handling
- Low feeding height
- Robust steel construction
- Folding hopper tailgate for direct crusher feeding
- Optimal transport dimensions

- Hydraulic raise screenbox to facilitate mesh change
- Hydraulic folding hopper sides as standard
- Hydraulic folding discharge belts
- Easy access to the engine compartment
- Screenbox walkways



Wirtschaftszeile West 2 / 4482 Ennsdorf / AUSTRIA

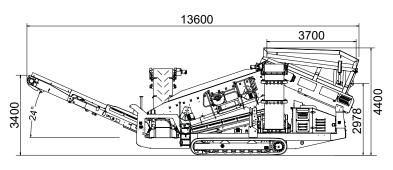


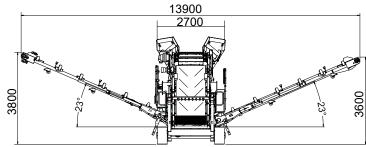


Page 02 of 05

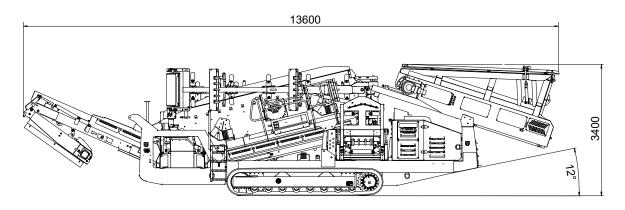
## **Main dimensions**

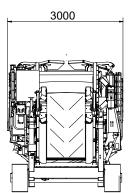
#### Working position:





#### **Transport position:**





Dimensions in working position: Transport dimensions:

 Length:
 13,60 m | 44.6 ft
 Length:
 13,60 m | 44.6 ft

 Width:
 13,90 m | 45.6 ft
 Width:
 3,00 m | 9.9 ft

 Height:
 4,40 m | 14.4 ft
 Height:
 3,40 m | 11.2 ft

Weight with belt feeder:  $\sim 23,0 \text{ t} \mid 50,700 \text{ lbs}$ Weight with apron feeder:  $\sim 27,0 \text{ t} \mid 59,500 \text{ lbs}$ 







Page 03 of 05

#### **Technical details**

**Performance:** 

Max. feed size: 500 mm | 20 in

Capacity: up to 375 t/h | 410 st/h

Feed hopper:

 Width:
 2,70 m | 8.9 ft

 Length:
 3,70 m | 12.1 ft

 Max. volume:
 7,20 m³ | 9.4 yd³

Screen surface (both decks):

Length: 4,30 m | 14.1 ft
Width: 1,52 m | 5.0 ft

Angle: 15 - 19°

Screen decks: acc. to customer requirements

Feeder belt:

Width: 1,20 m | 4.0 ft Speed: variable

Right side fines belt:

Width: 0,80 m | 2.6 ft
Discharge height: ~ 3,80 m | 12.5 ft

Speed: variable

Left side mids belt:

Width: 0,80 m | 2.6 ft
Discharge height: ~ 3,60 m | 11.8 ft

Speed:

variable

Oversize belt:

Width: 1,20 m | 4.0 ft
Discharge height: ~ 3,40 m | 11.2 ft

Speed: variable

**Collection belt:** 

Width: 1,20 m | 4.0 ft Speed: constant

**Drive unit:** 

CAT 4.4 75kW | 102 hp, stage 3a or CAT 4.4 (T4i) 75 kW | 102 hp, stage 3b

Diesel tank: 390 | 85 gallon/103 US gallon Hydraulic tank: 450 | 98 gallon/118 US gallon

Tracks:

Width: 400 mm | 16 in Speed: 1 km/h | 0.62 mph

Apron feeder:

Width: 1,20 m | 4.0 ft Speed: variable

#### **Options**

- Top deck: Mesh, bofor bar, finger tines, punch plate
- · Radio remote control

- JCB engine 444 DieselMax stage 3a, 85 kW | 116 hp
- JCB engine 444 EcoMax stage 3b, 93 kW | 126 hp
- Apron feeder



Print and punctuation errors excepted. Content is subject to change without notice.

Rev.:





Page 04 of 05





# www.rockster.at





# **General information**

Page 05 of 05

The company Kormann Rockster Recycler GmbH specializes in the development and production of mobile crushing and screening systems. The Rockster-team consists exclusively of long-time market insiders, each bringing years of experience into perfecting the Rockster design concept, as well as being personally available to share their expertise with customers.

Customer orientation and maximum customer care is the ultimate ambition of all Rockster products and services. The key criteria specified by Rockster are maximum performance and quality, operating and maintenance friendliness as well as easy transportation due to compact dimensions and low weight.

## The ROCKSTER concept



Maximum reliability due to the highest product quality standards.



Higher operational efficiency due to the transport dimensions (easy transport – no special permits in many cases), simple maintenance and handling.



Higher production capacity as a result of special high-speed rotor and enormous power reserves for the drive systems.



Many years of practical experience in advanced machine design creates tremendous value for customers.



Round-the-clock service and support is the company hallmark, with rapid response and immediate availability of spare and wear parts.



Using industry-standard brand components assures adherence to the highest technical standard.



Engineered to meet the highest environmental standards with the installation of low-pollution engines and complex sound suppression systems.



Designed to meet customers' revenue and return-on-investment requirements due to low investment and operating costs, plus the unique advantages of the DUPLEX system – maximizing machine utilization with multiple crusher capabilities on one carrier.



Wirtschaftszeile West 2 / 4482 Ennsdorf / AUSTRIA