



129 kW (Stage V) 110 kW (Electro)



⊼ 28,8 t



12 - 14 m







Mobile material handling machine

B25 Advanced. The E-Series



1962: rope-driven S833 with elevated operator cab

What makes up the E-Series

- More than 65 years of experience in designing and constructing hydraulic material handling machines
- Uncompromisingly high performance in all areas: Focus on material handling
- Technology that can be mastered: Highquality components without over-engineering
- Long product service life and high value retention

Your top benefits

- Green Efficiency
 Safe fuel reduce operating costs
 Work quietly protect operator and environment
- Peak performance

 Durable mechanical systems stressed parts optimized

 High speeds high load capacities
- Maximum usability

 Comfortable Maxcab operator cab relaxed work

 SENCON work program selection made easy
- Maximum safety

 Safe entry and exit no-slip steps

 State-of-the-art camera entire work area in view
- Maintenance and service made easy
 SENNEBOGEN Control System SENCON easy fault diagnosis
 Easy Maintenance clear labeling
- Consultation and support in your area
 3 production sites 2 subsidiaries
 more than 130 sales partners worldwide and also in your area






B25 The E-Series. At a glance.



Four ways to save fuel

- Up to 20% savings: working in Eco Mode with reduced engine speed
- Idle automation reduces speed to 40% of operating speed
- Stop automation switches the engine off when not needed
- Optimized settings of engine and hydraulics reduces fuel consumption





Quiet operation 1

- Consistently quiet operation thanks to decoupled engine mounts and soundproofing in the doors
- Soundpower level according to 2000/14/EC up to 2 dB lower than required

High-capacity cooling 4


- Constant, reliable performance thanks to largedimensioned and robust fans and coolers
- Water and oil coolers with top-notch efficiency thanks to axial-piston pump and motor control and ondemand thermostatic control
- Fan reversal for cleaning in series



Powerful hydraulic system **s**

- Strong pumps with power reserves
- Top efficiency thanks to large-dimensioned hydraulic valves and lines
- Extra-long change intervals of 4,000 operating hours through initial fill-up with special oil with extended service life when using SENNEBOGEN HydroClean*

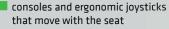
The premium cab.



Features

- optimum cab climate with automatic air conditioning system, partial tinted glass
- pleasant and equal temperature dispersion by means of 9 nozzles
- panoramic view
- climatic comfort seat with air suspension and air conditioning*
- very quiet through optimized noise insulation
- Highest safety & comfort with sliding door, wide door opening
- ergonomically arranged operating controls for fatigue-free and relaxed working
- 12 V, 24 V, and USB charging sockets hands-free telephone preparation, document box
- various options: electric cooler behind`s, protective covers, seat air conditioning

Our SENNEBOGEN joysticks



- pleasant grip through ergonomic design
- precise control of all movements through direct and sensitive function activation
- quick access to all operating controls through optimized design of all push-buttons and switches



6 * Option



B25 Maintenance and service made easy.



Optimized for maintenance

- Fast and easy diagnosis thanks to straightforward and clearly labeled electrical distributor
- Easy access to all service points on the machine
- Automatic central lubrication for equipment and slewing gear raceway




Hydro Clean*

- Optimal protection of hydraulic components thanks to 3 µm microfilter
- Cleaner hydraulic oil, longer service life



Central measuring points

- Easily accessible
- Quickly inspect entire hydraulic system



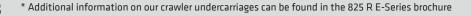
Clear labeling

- All parts labeled with a unique part number
- Easy and reliable spare parts ordering


* Option

B25 Modular design - versatile solutions

Equipment options (others available upon request) **Attachments** Orange peel grab Clamshell grab Magnetic plate Scrap metal shears Vacuum traverse K12 K12 ULM K13 K14 Cabs Cab elevation Uppercarriage Diesel-hydraulic drive M Maxcab Electrohydraulic drive **Maxcab Industry Options** Motorized cable reel Transformer **Undercarriage variants** max. тах. max. 3,0 m 1,0 m 4-point pedestal Mobile M Wide-gauge crawler* **MP26** R35/340 **ST20** R35/240



B25 Advantages at a glance



825 Technical data, equipment

MACHINE TYPE

Model (type) 825

ENGINI	E
Power	Stage V: Rated Power: 129 kW at 2200 rpm 145 kW at 2000 rpm Stage Illa: Rated Power: 129 kW at 2200 rpm 133 kW at 2000 rpm
Model	Cummins 6.7 Direct injection, turbo-charged, charge air cooler, reduced emissions, Eco Mode, automatic idle, automatic stop
Cooling	Water-cooled
Diesel filter	With water separator and heating system
Air filter	Dry filter with integrated pre-separator, automatic dust discharge, main element and safety element, contamination indicator
Fuel tank	450 l
DEF tank	45 l
Electrical system	24 V
Batteries	2 x 155 Ah, main switch
Options	Engine block heaterElectric fuel pumpJump-start battery terminals

UPPERCARRIAGE				
Design	Torsion-resistant box design, precision crafted, steel bushings for boom bearings. Extremely service-friendly design, longitudinal engine			
Central lubrication	Automatic central lubrication for equipment and slewing ring			
Electrical sys- tem	Central electrical distributor, battery disconnect switch			
Cooling system	3-circuit cooling system with high cooling output, thermostatically regulated fan drive for oil cooler and water cooler, fan reversal for cleaning			
Options	 Slewing gear brake via foot pedal Peripheral uppercarriage railing for additional safety LED lighting packages Fire extinguisher Maritime climate varnish as corrosion protection 			

Options	Electric heater for hydraulic tank
	Low temperature packages
	 Hydraulically driven magnetic generator 15 kW
	Telematic system SENtrack DS

HYDRA	ULIC SYSTEM			
Load sensing / LUDV hydraulic system for hydraulic, pilot-cont-rolled work functions				
Pump type	Swashplate-type variable-displacement piston pump, load pressure-independent flow distribution for simultaneous, independent control of work functions			
Pump control	Zero-stroke control, on-demand flow control - the pumps only pump as much oil as will actually be used, pressure purging, load limit sensing control			
Delivery rate	410 l/min			
Operating pressure	max. 350 bar			
Filtration	High-performance filtration with long change interval			
Hydraulic tank	310 l			
Control system	Proportional, precision hydraulic actuation of work movements, 2 hydraulic servo joysticks for the work functions, additional functions via switches and foot pedals			
Safety	Hydraulic circuits with safety valves, secured emergency lowering of the equipment at engine standstill, pipe fracture safety valves for lift cylinder and stick cylinder			
Options	 Bio-oil - environmentally friendly ToolControl for programming the pressure/ rate for up to 10 tools Additional hydraulic circuit for shear attachment Load moment warning with capacity utilization indicator Overload safeguard with overload shutdown 3 µm hydraulic micro-filter - SENNEBOGEN HydroClean 			

SLEWII	NG DRIVE
Gearbox	Compact planetary gear with slant-axis hyd- raulic motor, integrated brake valves
Parking brake	Spring-loaded multi-disk brake
Slewing ring	Strong slewing ring, sealed
Slewing speed	0-8 rpm, variable



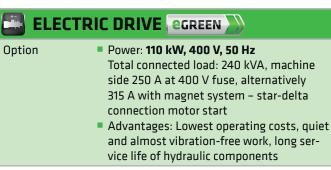
Subject to change.

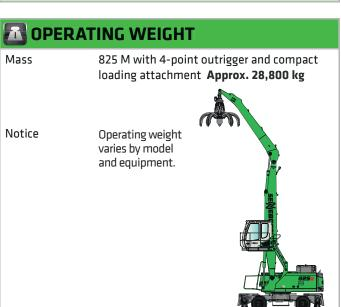
825 Technical data, equipment

CAB	me X eas	
Cab type	Hydraulically elevating cab E270	
Cab equipment	Sliding door, excellent ergonomics, automatic climate control, heated, air-suspension comfort seat, fresh/circulating air filter, 12 V/24 V connections, SENCON, joystick control	
Options	 Active seat climatisation Rigid cab height elevation 1 m Auxiliary heating system with timer Cabs with active carbon filter Steering wheel with adjustable steering column Armored-glass windshield Armored-glass sunroof Safety side window Rolling shade for roof window and windshield Platform next to cab Protective roof grating FOPS protective roof grating Protective front grating Radio with speakers Enlarged industrial cab with undivided armored glass windshield 	

EQUIF	PMENT
Design	Decades of experience, state-of-the-art computer simulation, highest level of stability, longest service life, large-dimensioned and low-maintenance bearing points, sealed special bearing bushes, precision-crafted, quick-release couplings on the connections open/close/rotate grapple
Cylinders	Hydraulic cylinders with high-quality sealing and guide elements, end position damping, sealed bearing points
Options	 Ball valves at the hydraulic lines for grabs Adjustable hoisting limiter/stick limiter e.g. in the hall Multi-coupling

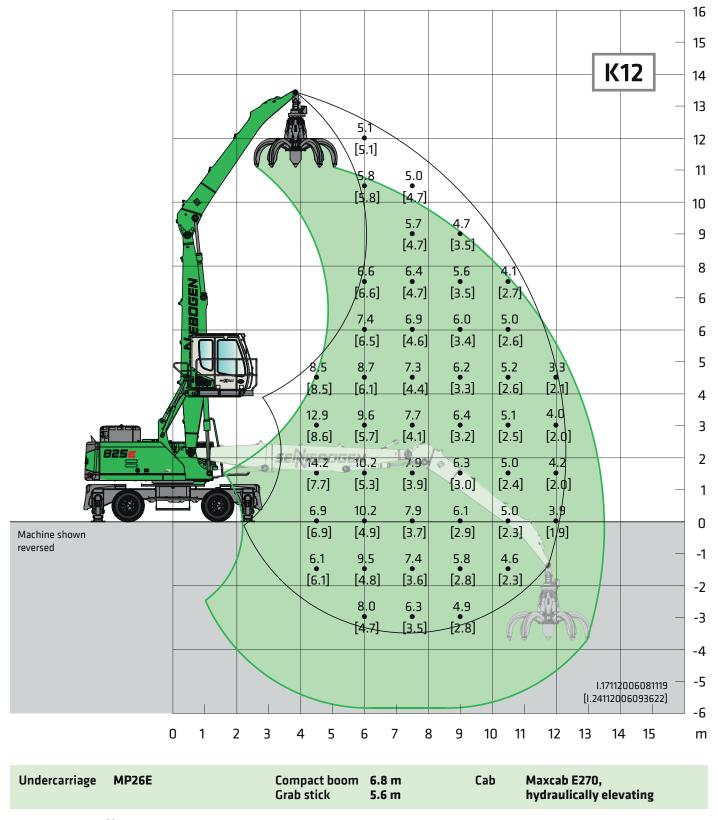
CARRIAGE			
Strong mobile undercarriage with integrated 4-point outriggers, steering axle as hydraulically locking pendulum axle, pendulum axle cylinder with pipe fracture safety valves			
All-wheel drive powered by a variable-displacement hydraulic motor with direct-mounted, automatically actuated brake valve and 2-stage power shift transmission, strong planetary axles with integrated steering cylinders, service brake in 2-circuit system			
Spring-loaded multi-disk brake			
M: solid-rubber tires 10.00-20 , 8x			
0 - 7 km/h Level I: 0 - 20 km/h Level II			
 Pneumatic tires 10.00-20, 8x Additional pushing blade for 4-point outrigger (front or rear) Individual outrigger actuation Protection for travel drive/coupling Pylon 			





Subject to change.

825 Load ratings



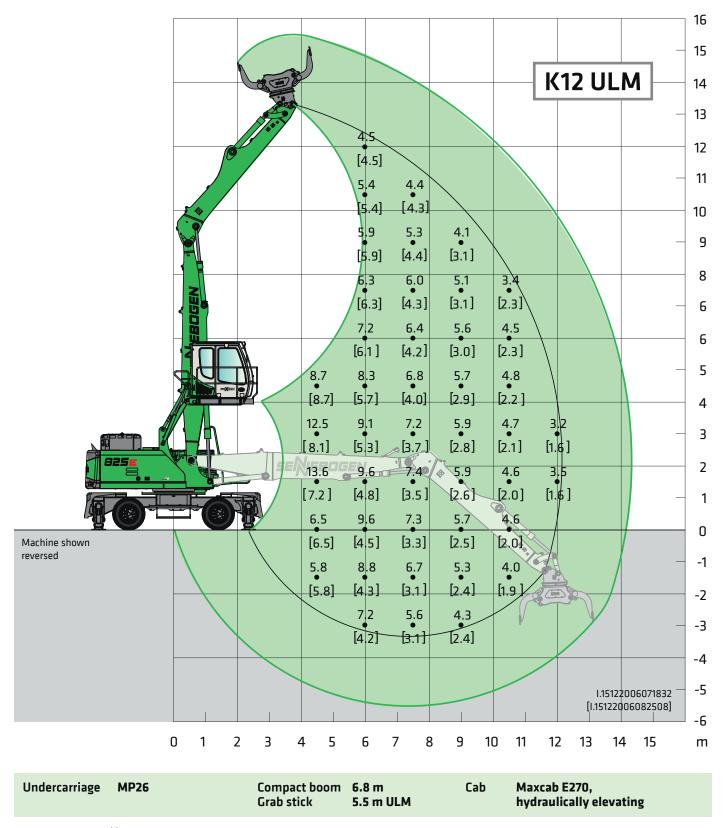
All ratings are in tons (t) and constitute 75% of the static tipping load or 87% of the hydraulic lifting power in accordance with ISO 10567. They apply on firm and level ground and 360° slewing. The values in brackets [] apply 360° freestanding. Safe working loads include attachments such as multi-shell grapples, magnets, etc. According to harmonized EU standard EN 474-5, hydraulic excavators used for lifting must be equipped with pipe fracture safety devices on the hoist cylinders and an overload warning device.

Technical features and dimensions subject to change.



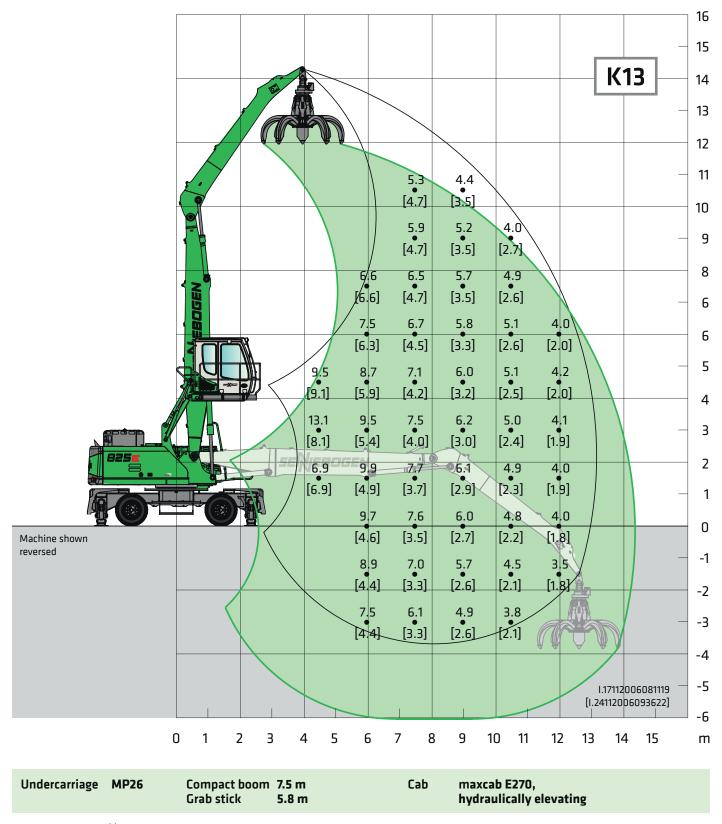
12





All ratings are in tons (t) and constitute 75% of the static tipping load or 87 % of the hydraulic lifting power in accordance with ISO 10567. They apply on firm and level ground and 360° slewing. The values in brackets [] apply 360° freestanding. Safe working loads include attachments such as multi-shell grapples, magnets, etc. According to harmonized EU standard EN 474-5, hydraulic excavators used for lifting must be equipped with pipe fracture safety devices on the hoist cylinders and an overload warning device.

825 Load ratings

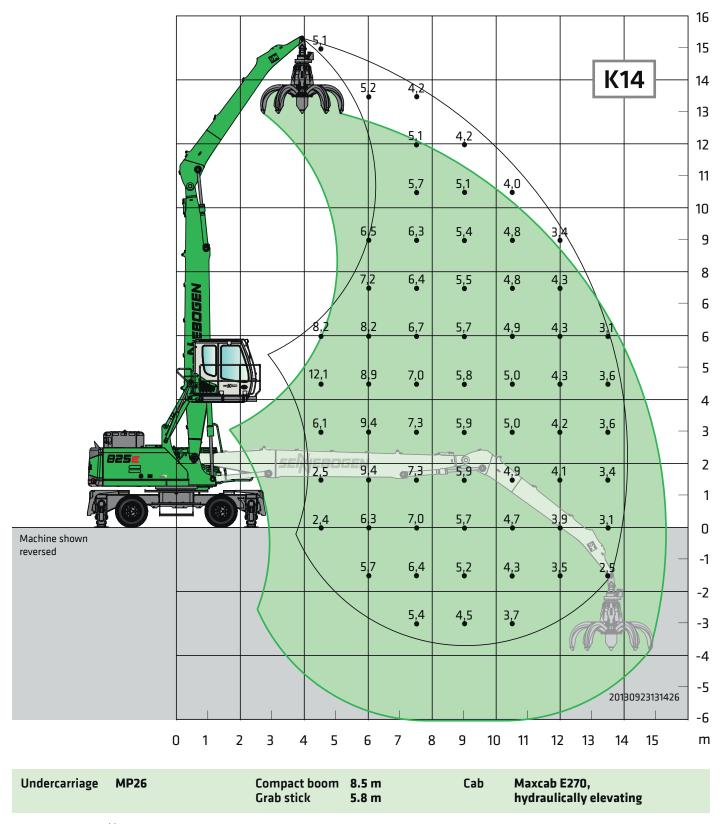


All ratings are in tons (t) and constitute 75% of the static tipping load or 87% of the hydraulic lifting power in accordance with ISO 10567. They apply on firm and level ground and 360° slewing. The values in brackets [] apply 360° freestanding. Safe working loads include attachments such as multi-shell grapples, magnets, etc. According to harmonized EU standard EN 474-5, hydraulic excavators used for lifting must be equipped with pipe fracture safety devices on the hoist cylinders and an overload warning device.

Technical features and dimensions subject to change.







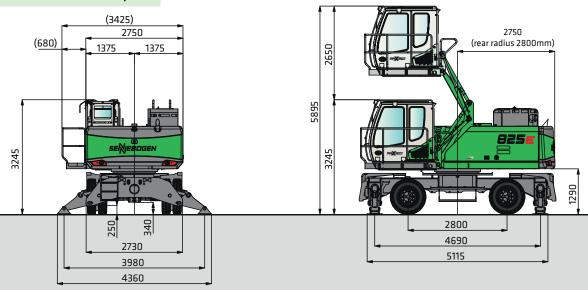
All ratings are in tons (t) and constitute 75% of the static tipping load or 87% of the hydraulic lifting power in accordance with ISO 10567. They apply on firm and level ground and 360° slewing. The values in brackets [] apply 360° freestanding. Safe working loads include attachments such as multi-shell grapples, magnets, etc. According to harmonized EU standard EN 474-5, hydraulic excavators used for lifting must be equipped with pipe fracture safety devices on the hoist cylinders and an overload warning device.

B25 Transport dimensions

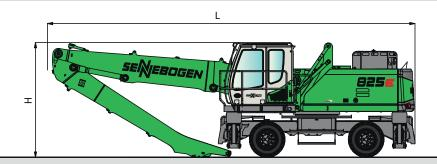
M

Transport width 2,570 mm

Solid-rubber tires 10.00-20,8x



825 M with undercarriage type MP26 (series) and hydraulically elevating cab type E270



825 M with undercarriage type MP26

	Compact boom	Grab stick	Transport length (L)	Transport height (H)
K12	6.8 m	5.6 m	10.40 m	3.25 m
K12 ULM	6.8 m	5.5 m	10.40 m	3.40 m
K13	7.5 m	5.8 m	11.10 m	3.30 m
K14	8.5 m	5.8 m	12.05 m	3.25 m

Note:

This catalog describes machine models, scopes of equipment of individual models, and configuration options (standard equipment and optional equipment) of the machines delivered by SENNEBOGEN Maschinenfabrik. Machine illustrations can contain optional equipment and supplemental equipment. Actual equipment may vary in a tolerance range depending on the country to which the machines are delivered, especially in regard to standard and optional equipment





Orange peel grab (4 shells)



Design / size	size Grab capacity Weight¹	ght¹	Maximum piled density	
Design / size	Grab capacity	Shell shape		
		НО	G	
SGM	1	kg	kg	t / m³
400.30-4	400	1240	1350	
600.30-4	600	1280	1410	
800.30-4	800	1320	1510	
400.40-4	400	1570	1720	2.0
600.40-4	600	1600	1790	2.0
800.40-4	800	1685	1930	
1000.40-4	1000	1755	2085	
1250.40-4	1250	1850	2200	

Orange peel grab (5 shells)



Design / size	Grab capacity	Weight ¹		Maximum
	,	Shells	shape ²	piled density
		HO	G	
SGM	I	kg	kg	t / m³
400.30	400	1400	1475	
600.30	600	1430	1550	
800.30	800	1460	1600	
400.40	400	1820	1920	
600.40	600	1910	2035	2.0
800.40	800	1960	2140	
1000.40	1000	2040	2290	
1250.40	1250	2180	2415	
1400.40	1400	2250	2500	

Clamshell grab SGZ



Design / size	Grab capacity	Weight ¹	Maximum piled density
SGZ	I	kg	t / m³
1000.40	1000	1270	
1200.40	1200	1360	3.0
1400.40	1400	1420	2.0
1600.40	1600	1530	

Magnetic plates




Type series / model	Power	Weight	Breakaway force	Load-bearing capacity in kg
woкo	kW	kg	kN	Slab (safety factor 2)
S-RSL 13	10.5	1300	260	1300
S-RSL 15	12.2	1950	360	1800
S-RLB 12.5	8.8	1310	280	14000
S-RLB 13.5	10.0	1700	300	15000
Recommended magnetic generator: 15 kW/20 kW				

²) Half-open shells: shell sheet steel width 400 mm, 500 mm wide for 1250 l capacity and higher



825 M - Scrap handling with orange peel grab; Germany



825 M - New scrap handling with magnetic plate; Germany





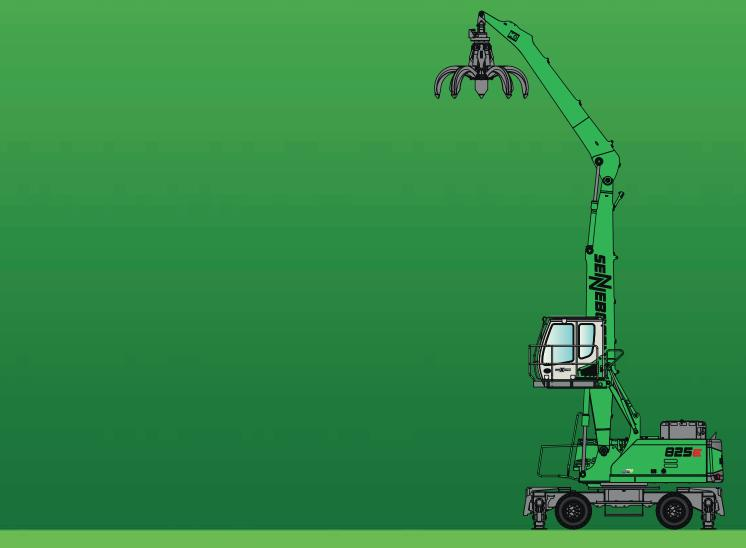
825 M Electro - Indoor scrap handling with overhead power supply; Germany



825 M -Mobile scrap handling with original SENNEBOGEN orange peel grab; Germany







This catalog describes machine models, scopes of equipment of individual models, and configuration options (standard equipment and optional equipment) of the machines delivered by SENNEBOGEN Maschinenfabrik. Machine illustrations can contain optional equipment and supplemental equipment. Actual equipment may vary in a tolerance range depending on the country to which the machines are delivered, especially in regard to standard and optional equipment

All product designations used may be trademarks of SENNEBOGEN Maschinenfabrik GmbH or other supplying companies, and any use by third parties for their own purposes may violate the rights of the owners.

Please contact your local SENNEBOGEN sales partner for information concerning the equipment variants offered. Requested performance characteristics are only binding if they are expressly stipulated upon conclusion of the contract. Delivery options and technical features are subject to change. Errors and omissions excepted. Equipment is subject to change,



SENNEBOGEN Maschinenfabrik GmbH Sennebogenstraße 10 94315 Straubing, Germany

Tel. +49 9421 540-144/146 marketing@sennebogen.de